
"K.E.P" YOUR (SSI) DISABILITY BENEFITS

KNOWLEDGE + EQUITY EQUALS POWER

Drexel University's Stern Community Lawyering Clinic

DISCLAIMER

The information in this presentation is **NOT** and is not intended to be **legal advice**. Instead, all information, content, and examples contained within this presentation are for general informational purposes **ONLY**.



AGENDA


Introduction


Social Security Administration Overpayments

- What are they?
- What to consider.
- Getting Your SSI Benefits Back!
- Avoiding Overpayments

Summary

Questions





INTRODUCTION

Who: Student attorneys at Drexel's Stern Community Lawyering Clinic

What: Equity & Access

Why: Advancing equity by addressing the crisis in access to Supplemental Security Income(SSI) benefits

K.E.E.P Your (SSI) Disability Benefits

PRIMARY GOALS

0

Recognizing an overpayment issue



Dealing with overpayment issues



Preventing overpayment issues

OVERPAYMENTS

QUESTION:

• What is an overpayment?

ANSWER:

• When Social Security says you received more money for a month than the amount you should have been paid.

HOW:

• SSA knows what income and resources you have

OVERPAYMENT INVOLVES RESOURCES & INCOME

Resource = money as well as something that you own and can turn into cash



WHAT ITEMS DO YOU THINK QUALIFY AS RESOURCES?

WHAT ITEMS DO NOT QUALIFY AS RESOURCES?

RESOURCES

- Cash
- Money in Bank Accounts
- Land
- Life Insurance
- Personal Property
- Vehicles (if you have more than 1)
- Houses (if you have more than 1)
- Anything you can change to cash, or can be used for food or shelter

NON-RESOURCES

- The home you live in
- One vehicle
- Personal effects
 - Wedding/engagement ring
- Life insurance policies with value less than \$1,500
- Burial spaces for immediate family
- Burial funds for you and your spouse, each valued at \$1,500 or less

SSI RESOURCE LIMIT

QUESTION

• What is the SSI Resource Limit?

ANSWER

- \$2,000 for an individual
- \$3,000 for a couple

If you exceed the resource limit ...

• You receive an overpayment letter by mail



WAYS OF EXCEEDING SSI RESOURCE LIMIT

1. Increase in Income

- 2. Selling a Resource
- 3. Change in Living Condition
- 4. Getting Married
- 5. Incarceration, Nursing Home, Hospital
- 6. Returning to Work
- 7. Failure to Report

WHAT DOES AN OVERPAYMENT LETTER LOOK LIKE?



Statement of how much was overpaid and why

Waiver Option

Social Security Administration Supplemental Security Income Notice of Overpayment

> Office Address: Street Address City, State Zip Code

Recipient Street Address City, State Zip Code Telephone Number: (000) 000-0000

Date:

Social Security Number: 999-99-9999

- 2900 We are writing to let you know that we've paid you \$\$\$.00 too much Supplemental Security Income (SSI) money. The overpayment happened in Month/Year. You were overpaid because of your spouse's pension.
- 2916 You must pay us back unless we decide you shouldn't have to pay us back or we're wrong about the overpayment. If you think you shouldn't have to pay us back or you disagree with the decision about the overpayment, you can:
 - Ask for a waiver,
 - o Ask for an appeal, or
 - o Do both.

This letter will tell you more about these things you can do.

- 2901 The last page of this letter has a detailed explanation of your overpayment.
- 2903 If We Don't Hear From You In The Next 30 Days

We plan to collect this overpayment from your SSI checks. We'll hold back \$\$\$.00 in Month/Year to collect the overpayment. If you ask for waiver or appeal in the next 30 days, we won't change your check until we decide your case.

2942 If You Think You Shouldn't Have To Pay Us Back

You may not have to pay us back. Sometimes we can waive an overpayment, which means you won't have to pay us back. We can do this if both of the following are true.

See Next Page

Options if you think you should not have to pay the overpayment amount 888-88-8888

- 2921 A Detailed Explanation of Your Overpayment
- 2922 Overpayment Summary
- 2923 You were overpaid \$\$\$\$.00. The following table shows how your payment changed each month. The first column lists the month(s) we paid you incorrectly. The next column shows the amount we paid you for each month. The last column, "Correct Amount for Each Month", shows the amount we should have paid you for each month.

The SSI we paid you included some payments we made for your State. We show your total SSI below, and then the part of this money that is from your State.

Month	Amount We Paid <u>Each Month</u>	Correct Amount <u>For Each Month</u>
Month through Month/Year	\$\$\$.00	\$\$\$.00

This notice changes the decision we sent you before about your overpayment for Month/Year.

2926 Why You Were Overpaid

For the month(s) listed below, the income on our records was wrong. Because we didn't know about all the income, we paid you too much SSI.

Under <u>Type of Income</u>, we list only the income which we corrected on our records. Under the column called <u>Amount We Used</u>, we show the amount we used earlier to figure your payment. Under the column called <u>Correct Amount</u>, we show the amount we should have used to figure your payment. Please check that column against your records. If the amount is wrong, the amount of your overpayment is wrong.

Month	Amount	Correct	Type of
	We Used	<u>Amount</u>	<u>Income</u>
Month through Month/Year	\$\$\$.00	\$\$\$\$.00	Your pension from a former job

Detailed Explanation of Overpayment

CHALLENGING OVERPAYMENTS

OPTIONS YOU HAVE AFTER YOU RECEIVED AN OVERPAYMENT

(1) Waiver: Overpayment Was a Mistake (2) Payment Plan: You Agree to Pay Back What You Owe

(3) Appeal: Seek To Get Your SSI Benefits Back!

WAIVER- DEFINITION AND REQUIREMENTS

What is it?

A form allowing you to not have to pay back the money Social Security says you owe

STEP 1: Inform Social Security that the overpayment was not your fault
STEP 2: It would be a financial hardship for you to pay it back



FILING WAIVERS

Process for claims over \$1,000

- File Request for Waiver (Form 632)
- No payment needed while decision pending
- Right to personal conference
- If denied, full appeal rights

Process for claims less than \$1,000

- File an "administrative waiver"
 - Call Social Security Office
- No need to file Request for Waiver form

NEGOTIATING A PAYMENT PLAN

You agree to pay back what you owe

- File Request for Change in Over Payment (Form 634)
- Negotiate Repayment Plan
 - \$10/Month Repayment Rate
 - At most, 10% of your SSI check

K.E.E.P Your (SSI) Disability Benefits

APPEALING THE OVERPAYMENT DECISION

RECONSIDERATION

What is it?

• Review by Social Security employee

Deadlines:

- 10 days after notice, SSI benefits are automatically continued
- 60 days after notice, appeal is considered

What if you miss the deadline?

• Good cause appeal


RECONSIDERATION FORM

Request for Reconsideration (Form 561)

- In writing
- Type of appeal options
 - Case Review
 - Informal Conference
 - Formal Conference
- Submit to address on form
- Send by mail

AVOIDING OVERPAYMENT ISSUES REPORTING CHANGES

- Report wage changes the first week of each month
- Report unearned income in the month you receive it.
- Report changes in living situation ASAP (ex. Marriage)
- How: Online, via Mobile App, Over the phone, at the local Social Security field office



AVOIDING OVERPAYMENT ISSUES (CONT.)

TRANSFERS TO CERTAIN FAMILY MEMBERS EXCEPTIONS

- 1. Transferring a home to a Spouse or a Child under 21 or child who is blind/disabled
- 2. Transferring a home to a Sibling with ownership interest for one year
- 3. Transferring home to Son/daughter who lived in home for two years before moving into institution and the child provided care
- 4. Transfers not motivated by getting SSI (proof needed!)

SSI BENEFIT CONSIDERATIONS

Buying/Selling a Home

Transferring a Home

Wills and Deeds

Inheritance

SUMMARY

- Respond Quickly
- The Overpayment Letter is Not Final
- Use Your Appeal Rights!
- Consider How Major Decisions Might Impact SSI Benefits

